

Voting Report, Q2 2022

Unilever APF kring Forward

EOS at Federated Hermes

Over the last quarter we made voting recommendations at **860** meetings (**12,347** resolutions). At **617** meetings we recommended opposing one or more resolutions. We recommended voting with management by exception at **50** meetings and abstaining at **one** meeting. We supported management on all resolutions at the remaining **192** meetings.

Global

We made voting recommendations at **860** meetings (**12,347** resolutions) over the last quarter.



Total meetings in favour 22.3%

Meetings against (or against AND abstain) 71.7%

Meetings abstained 0.1%

Meetings with management by exception 5.8%

Australia and New Zealand

We made voting recommendations at **three** meetings (**ten** resolutions) over the last quarter.



Total meetings in favour 66.7%

Meetings against (or against AND abstain) 33.3%

Developed Asia

We made voting recommendations at **151**meetings (**1,828**resolutions) over the last quarter.



Total meetings in favour 35.8%

Meetings against (or against AND abstain) 62.9%

Meetings with management by exception 1.3%

Emerging and Frontier Markets

We made voting recommendations at **256** meetings (**3,353** resolutions) over the last quarter.



Total meetings in favour 30.1%

Meetings against (or against AND abstain) 68.0%

Meetings abstained 0.4%

Meetings with management by exception 1.6%

Europe

We made voting recommendations at **128** meetings (**2,622** resolutions) over the last quarter.



Total meetings in favour 10.2%

Meetings against (or against AND abstain) 78.9%

Meetings with management by exception 10.9%

North America

We made voting recommendations at **284**meetings (**3,699**resolutions) over the last quarter.



Total meetings in favour 9.9%

Meetings against (or against AND abstain) 79.9%

Meetings with management by exception 10.2%

United Kingdom

We made voting recommendations at **38** meetings (**835** resolutions) over the last quarter.



Total meetings in favour 47.4%

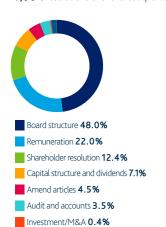
Meetings against (or against AND abstain) 50%

Meetings with management by exception 2.6%

The issues on which we recommended voting against management or abstaining on resolutions are shown below.

Global

We recommended voting against or abstaining on 1,994 resolutions over the last quarter.

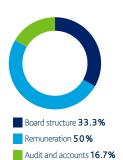


Australia and New Zealand

Other 2.1%

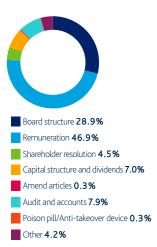
Poison pill/Anti-takeover device 0.1%

We recommended voting against or abstaining on **six** resolutions over the last quarter.



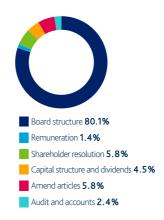
Europe

We recommended voting against or abstaining on **356** resolutions over the last quarter.



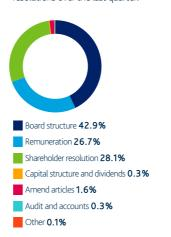
Developed Asia

We recommended voting against or abstaining on 291 resolutions over the last quarter.



North America

We recommended voting against or abstaining on $6\,8\,6$ resolutions over the last quarter.



Emerging and Frontier Markets

We recommended voting against or abstaining on **619** resolutions over the last quarter.



United Kingdom

We recommended voting against or abstaining on **3 6** resolutions over the last quarter.

